

ECONOMIC SIGNIFICANCE OF RECREATIONAL BOATING IN

ILLINOIS

nmma.org



TOTAL ANNUAL **ECONOMIC IMPACT**

\$316.9 MILLION

CONGRESSIONAL DISTRICT 12

Number of Recreational Boats*

32,650

Recreational Boating Industry Businesses

Total Jobs

2,492

Annual Recreational Boating-Related Spending

\$134.7 MILLION

RECREATIONAL BOATS IN IL-12

TOTAL BOATS*	> 32,650
REGISTERED BOATS	32,650
Power boats	29,051
PWCs	2,661
Sailboats	376
Other Boats	562
HOUSEHOLDS PER BOAT	8.7









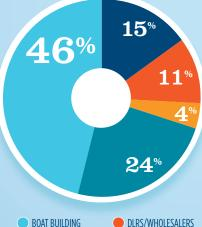


* Total boats are registered boats as reported by states to the USCG.

RECREATIONAL BOATING **CREATES JOBS IN IL-12**

TOTAL BOATING JOBS	924
Boat Building	426
Motor / Engine Mfgr.	225
Accessory / Supplies Mfgr.	38
Dealers / Wholesalers	98
Boat Services	137

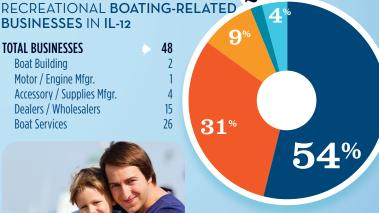




- MOTOR/ENG. MFGR.
- ACC./SUPPLIES MFGR.
- DIRS/WHOIFSAIFRS BOAT SERVICES

BUSINESSES IN IL-12 TOTAL BUSINESSES 48 **Boat Building** Motor / Engine Mfgr. Accessory / Supplies Mfgr. 4 Dealers / Wholesalers 15 **Boat Services** 26



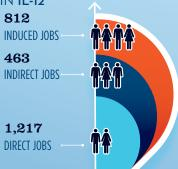


- BOAT BUILDING
- DIRS/WHOLESALERS
- MOTOR/ENG. MFGR. ACC./SUPPLIES MFGR.
- BOAT SERVICES

ESTIMATED JOBS IMPACT OF RECREATIONAL BOATING-RELATED SPENDING IN IL-12

EST. TOTAL JOBS	2,492
EST. TOTAL LABOR INCOME	\$103.3
Est. Direct Income	\$41.8
Est. Indirect Income	\$25.9
Est. Induced Income	\$35.6





RECREATIONAL BOATING **INDUSTRY SALES IN IL-12**

Boat Building Motor / Engine Mfgr. Accessory / Supplies Mfgr. TOTAL MFGR. SALES	\$155.6 \$132.3 \$7.6 \$295.5
Dealers / Wholesalers Boat Services TOTAL RETAIL & SERVICES SALES	\$46.4 \$93.3

- BOAT BUILDING
- DLRS/WHOLESALERS
- MOTOR/ENG. MFGR.
- BOAT SERVICES
- ACC./SUPPLIES MFGR.

